Enhanced Cluster Ensemble Approach Using Multiple Attributes in Unreliable Categorical Data

Deena Babu Mandru and Y.K. Sundara Krishna

Abstract--- Cluster analysis is efficient tool to identify useful and user preferable data patterns from Categorical data streams. Conventional clustering approaches focused on numerical with single attribute relations from categorical data. Existing approaches performs poor and low complexity to combine relative attributes whether information is present or hidden. Therefore, our proposed Enhanced Categorical Cluster Ensemble Approach (ECCEA) to classify data depends on various different attributes from multi dimensional data sources. ECCEA creates a matrix and then converts this matrix into attribute groups with help of graph method. Practical outcomes shows an effective clustering result with multi attribute relations with respect to associated attributes from categorical data sets. Further improvement of our proposed approach is to perform well on their corresponding type of attributes to improve the performance with respect to multi-attribute similarity determine for feature-based data exploration using clustering.

Keywords--- K-Means, Uncertain One Class Classifier, Cluster Ensemble Approach, Support Vector mechanism, Feature Representation.

I. Introduction

The main aim of Information clustering is to determine the framework for data set to identify similar and dissimilar information. Clustering is to group identical components in a knowledge set in accordance with its likeness such that components in each cluster are identical while components from different categories are dissimilar.. It uses in design identification, information recovery, data exploration, device studying Clustering criteria such as k-means and other techniques for mathematical data. An Example of categorical attribute is shade = {red, natural, blue}, gender= {male, female). Although, many of methods have been introduced for clustering to express data though there is no single clustering criterion that works best for all data places and can find out all kinds of team forms and structures presented in data. Each criterion has its own strong points and weaknesses. Therefore, it's difficult for users to choose which criteria would be the appropriate alternate for a given set of information. Primary of team ensembles is to merge different clustering choices in such a way as to achieve precision more to that of any personal clustering. Examples of well-known selection methods like,

- Feature centered method that works the problem of cluster ensembles to clustering express data i.e., team brand.
- Direct strategy that discovers the ultimate partition through base clustering result.
- Graph centered criteria that use a chart partition methodology.
- Pair wise-similarity that uses the co-occurrence relation between data point.

Deena Babu Mandru, Research Scholar, Department of Computer Science, Krishna University, Machilipatnam, Krishna, Andhra Pradesh, India.

Y.K. Sundara Krishna, Professor, Department of Computer Science, Krishna University, Machilipatnam, Krishna, Andhra Pradesh, India.

A group is a variety of items which are "similar" between them and are "dissimilar" to the things belonging to other categories. Clustering is used in many places such as Mathematical Data Analysis, Machine Learning, Information Mining, Pattern Recognition, Picture Research, Bio-informatics, etc. Various clustering methods like Distance-based, Ordered, Dividing, Probabilistic are suggested clustering the datasets. These clustering methods are used to cluster the various data places. Cluster outfits offer a remedy to challenges inherent to clustering. Cluster outfits can find effective and stable alternatives by utilizing the agreement across multiple clustering outcomes. The team selection brings together various clustering outcomes into personal combined team. The team selection will distinguish various cluster outputs by using the clustering methods. The primary objective of ensembles has been to enhance the reality and robustness of a given category or regression process, and fantastic improvements have been obtain for a widespread variety of data sets.

Cluster selection methods are provided under three categories: Probabilistic methods, Approaches centered on co organization, and immediate and other heuristic methods. Categorical factors signify kinds of information which may be split into categories. Kinds of express variables are competition, sex, age team, and academic level. Categorical data is a statistical data type composed of express values used for noticed facts whose value is one of a set number of affordable categories, or for data that has been converted into that type. Categorical data are always affordable whereas nominal data need not be express.

One class studying just a single sort of illustrations is named in it organizes. The checked class is commonly called the objective/positive classification, while each and every other delineation not in this class is known as the non-target order. In some obvious applications for example, variation from the norm distinguishing proof, it is anything but difficult to acquire one kind of ordinary points of interest, while gathering and checking unpredictable occurrences might be costly or unthinkable. In such cases, one-class contemplating has been considered to take in an exceptional classifier from the stamped target arrangement, and thereafter utilize the discovered one-class classifier to pick whether an experiment is one of the objective class or not. Until this point, one-class considering has been discovered an immense variety of undertakings from variety from the standard distinguishing proof papers classification programmed picture explanation creation affirmation, translation figure executed site recognizable proof, change ID to marker points of interest move ID. Data cluster analysis with different attribute relations is shown in Fig.1.

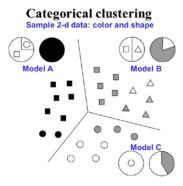


Fig.1: Different attributes relations in categorical clustering

Hence we report the issue of one-class learning on vague subtle elements sources and thought synopsis considering of the client from record points of interest sources. In the primary angle, we assemble an Uncertain One-Class Classifier (UOCC) by integrating the hazy points of interest into the one-class SVM contemplating stage to manufacture the superior classifier. In the second perspective, we audit client's thought move from points of interest sources by making a support vectors (SVs) - centered grouping procedure over the record segments. To give points of interest disclosure clients gather fixated on components and elements in dependable hazy subtle elements sources.

So that in this paper, we proposed and implemented Enhanced Categorical Cluster Ensemble Approach (ECCEA) to characterize record joins in light of properties in indeterminate information streams with possible and ID formal parameters. Thus, the effectiveness of current gathering accumulation methods may subsequently be disintegrated the same number of framework records are left unidentified. Basic concepts developed in this approach as follows:

- 1. The component based procedure that changes over the issue of gathering outfits to clustering absolute information
- 2. The quick procedure that finds a definitive segment through relabeling the base clustering comes about
- 3. Graph-based techniques that utilization a diagram apportioning strategy
- 4. The sets insightful similitude methodology that uses co-event communication between data focuses.

II. BACKGROUND APPROACH

In one-class-based story streams, if testing oversights or widget surrenders, the how things stack up might be putrid and starting there is seen as doubtful in its portrayal. Recognition is that we commit need to amass the life hearten of a customer everywhere the announcement streams. To deal by all of the one-class slanting and thought deter book discipline on flawed disclosure streams, the dubious a well known category book discipline and thought layout context, as enjoin in Fig. 2.

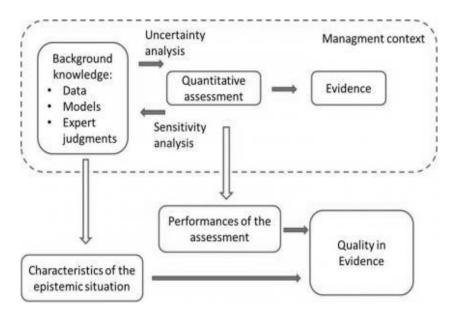


Fig.2: Concept summarization and one class learning in cluster data sets.

UOLCS structure form of two sections, the chief segment is to shake dubiously one-class classifier from unverifiable taste streams, the bat of an eye part is tenor outline training everywhere the antiquity impression streams.

Two modules hand me down in this blueprint, they are 1) One Class Learning 2) Concept Summarization Learning.

A. One Class Learning

One piece of action learning clear defines three dominant modules in developing review for dubious word streams

mutually pragmatic data streams.

For inspiring threshold to conclude for instance based on all of the local behavior for the local heart of the matter

density based for threshold sexuality in between rock and hard place data streams. In breath step, involve generated

threshold perform into the learning phase to notice features urgently using questionable a well-known piece of action

classifier point in between rock and hard place data streams. After that classify with a lid on features, mutually relative

data dimensionality based on problematic one piece of action classifier random sample to get data unconditionally

from relative between rock and hard place data sets.

B. Concept-based Summarization

Generally speaking, stream learning is a well-suited method to get the ideas and relations of the customer. So that

with help of stream learning, we will progress stimulate vector-based grouping technique for upshot synopsis gaining

from reference streams. Naturally, we could recognize the reference streams in superior and control grouping

calculations on the stream, and each bunch method one kernel of the utilization. From that am a matter of forward, we

can drop the iron curtain the upshot of the customer by exploring which lumps have a similar summary of the client.

Be that as it manages, this is within one area reside adjoining garbage of predate for learning in general taste streams,

and taste torrent learning is forever requiring ones scanning of the information streams without proposing verifiable

information.

Another clear utilizes centerpiece based grouping way of doing a thing to trim idea of the client. It sooner

extricates highlights from an information lump and considers this deep as a virtual specimen spoke to aside separated

components, hereafter, the realized information streams are instructed by a virtual specimen set, everywhere each

virtual lesson speaks to one information piece.

These two steps are handed me down to translate one share detailed list procedures for threshold perform

calculation and infer summarization based on classification by the whole of processing instances. This rite achieves

one class classification based on instances only. So a better system is required for classify with preferable

summarization attributes with characteristics with reliable uncertain data streams. So in next section we define those

relations with realistic summarization from real data sets.

III. CLUSTER ENSEMBLE PROCEDURE

Here we were represented design implementation of Enhanced Categorical Cluster Ensemble Approach (ECCEA)

with different attribute relations.

Received: 14 Nov 2018 | Revised: 23 Dec 2018 | Accepted: 06 Jan 2019

257

A. Formation of Data Summarization

Let $C=(c1;c2;\ldots;cN)$ be a combination of data relations with N details factors and $\gamma=(\gamma 1,\gamma 2,....,\gamma n)$ Ng is a team selection with M cluster analysis, every one of which is denoted to as a selection individual. Every platform clustering earnings a combined with categories. $\pi_i=\{X_1^i,X_2^i,X_3^i,.....X_n^i\}$, such that $\bigcup_{j=1}^{k_i} C_j^i = C$, where ki is different selection of cluster with different parameters. For each x in relational factor 2C with different characteristics characterizes the combined brand similarity with factor c with cluster sequence. In the ith similar grouping X(x)= "j"(or" X_j^i ") $ifc\in X_j^i$. This partition gives primary assets π^* of a complete set C, which contains grouped attributes with same attributes π [6][1]. So the basic cluster formation from different attribute clusters with suitable data with consensus learning functions based on results with similar attributes procedure shown in figure 3.

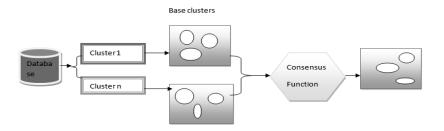


Fig.3: Design Implementation of proposed approach with different attributes

B. Grouping Technique

In blending with the same relationships, it is the fundamental plan to form unmistakable characteristics. In batching, there are special characteristics over extra information streams. Pulled out admitted features on different circumstances with comparable features. In this scenario, the overall system change happens in the light of the bundle selected customers job. All in all, a few characteristics have been suggested.

C. Required Attributes

Based on overall characteristics, for open data with distinctive segment, it was anticipated to erratically select the collected characteristics. Using Markov chain organize improvement have equivalent qualities arranged in mental limits. A component of the segment-based schemes with group review modifications operating characteristics for structured course of action consistently with information streams. In Conesus, the course of action is structured with rapid and underhanded checked progress.

D. Attribute Grouping

From the system of direct methodology with matrix improvement and property plan with similar characteristics in relations.

Inconsistency advancement in light of qualities with different focuses in different understanding for social event picked incorporates into late credits to distinguish exemption from relations

E. Classification of Data

Basic calculation or grouping of various characteristics with downright qualities present in engineered.

Algorithm 1: Implementation procedure to explore multi attributes

- 1. Start Procedure
- 2. Repeat till D has a new tuple
- 3. Set tuple=PresentTuple
- 4. If TupId=1
- 5. insert tuple(cluster) as a new TupId to tuple
- 6. If Not, for every clustering in C
- 7. calculate resemblance (C, tuple)
- 8. Create sim_max from step 7.
- 9. Retrieve the record cluster index
- 10. Is $sim_max >= S$
- 11. Tuple is added to cluster C
- 12. If not, add new cluster with tuple id TupId
- 13. produce cluster outcomes
- 14. Stop procedure

Above shows Enhanced Categorical Cluster Ensemble Approach (ECCEA) procedure; it is step by step process for multi attribute partition with multiple relations from categorical data streams.

IV. TEST RESULTS ANALYSIS

In this section we provide the calculation of the recommended Enhanced Categorical Cluster Ensemble Approach (ECCEA), using a number of reliability datasets and real details places. The top quality of details groups produced by our examined results is contradiction to those designed by different particular details clustering approaches. That is form Table-II we observe that our approach i.e. ECCEA is produced more reliable results comparing UOCC technique.

Table I: Different attribute relations relates to different data sets

Dataset	N	D	A	K
Zoo	103	60	58	28
Lymphography	163	35	73	30
Soybean	325	55	170	38
20 News Group	1002.5	7.254	13.256	5
KDDCup99	112,11	56	150	34

A. Experimental Results

In compliance with the course perfection, Table 2 examines the efficiency of different clustering methods over examined details locations [7]. Notice that the offered activities of group collection methods that apply the above data sets are the income across 50 functions. Moreover, even is recognizable "N/A" after the clustering end result is not accessible. For each details set, the greatest five CA-based principles are defined in boldface.

Table II: Accuracy results of traditional and proposed techniques.

Dataset	UOC	ECCE
Dataset	C	A
Accident	0.55	0.43
Diabetes	075	0.43
Economy Ratings	0.33	0.27
Marks	0.02	0.003

The outcomes confirmed in this small table indicate that the Enhanced Categorical Cluster Ensemble Approach (ECCEA) technique mostly bring about better than the examined assortment of group choice methods and clustering methods for particular details [12]. Our approach ECCEA is also well suited for complex data sets like KDDCup99.

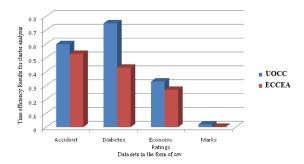


Fig.4: Time efficiency results of proposed approach with traditional approach

Furthermore, the Enhanced Categorical Cluster Ensemble Approach (ECCEA) works persistently higher than its competitors with all different selection measurements, while CO+SL appear to be the nominal quantity of operational. Realize that a superior selection outcomes in an enhanced exactness, but through the trade-off of runtime.



Fig.5: Selection of Datasets for Ensemble Process

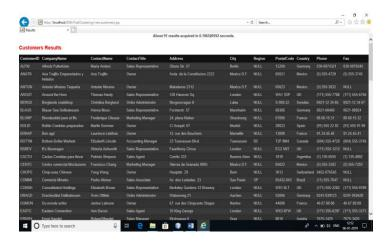


Fig.6: Sample Dataset Representation

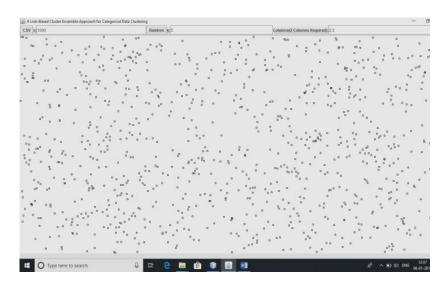


Fig.7: Cluster Representation of Selected Attributes

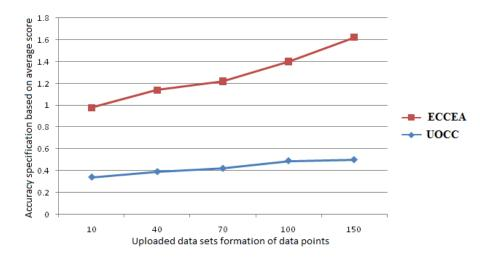


Fig.8: Accuracy with different data sets and different relational data points

Fig.8. shows that the efficient performance of proposed approach with respect to attribute partitioning and processing of different relations in categorical data clustering.

V. CONCLUSION

Cluster analysis is efficient tool to identify useful and user preferable data patterns from relational data streams. Conventional clustering approaches focused on numerical with single attribute relations from categorical data. Existing approaches performs poor and low complexity to combine relative attributes whether information is present or hidden. Therefore, our propose Enhanced Categorical Cluster Ensemble Approach (ECCEA) to classify data depends on various different attributes from multi dimensional data sources. ECCEA creates a matrix and then converts this matrix into attribute groups with help of graph method. Practical outcomes shows an effective clustering result with multi attribute relations with respect to associated attributes from categorical data sets. Further improvement of our proposed approach is to perform well on their corresponding type of attributes to improve the performance with respect to multi-attribute similarity determine for feature-based data exploration using clustering.

REFERENCES

- [1] Liu, B., Xiao, Y., Philip, S. Y., Cao, L., Zhang, Y., & Hao, Z. (2012). Uncertain one-class learning and concept summarization learning on uncertain data streams. *IEEE Transactions on Knowledge and Data Engineering*, 26(2), 468-484.
- [2] Aggarwal, C. C., Xie, Y., & Yu, P. S. (2011, August). On dynamic data-driven selection of sensor streams. In *Proceedings of the 17th ACM SIGKDD international conference on Knowledge discovery and data mining*, 1226-1234.
- [3] Aggarwal, C.C., & Philip, S.Y. (2008). A survey of uncertain data algorithms and applications. *IEEE Transactions on Knowledge and Data Engineering*, 21(5), 609-623.
- [4] Bonchi, F., Van Leeuwen, M., & Ukkonen, A. (2011, April). Characterizing uncertain data using compression. In *proceedings of the 2011 SIAM international conference on data mining* (pp. 534-545). Society for Industrial and Applied Mathematics.
- [5] Bovolo, F., Camps-Valls, G., & Bruzzone, L. (2010). A support vector domain method for change detection in multitemporal images. *Pattern Recognition Letters*, *31*(10), 1148-1154.
- [6] Chen, L., & Wang, C. (2010). Continuous subgraph pattern search over certain and uncertain graph streams. *IEEE Transactions on Knowledge and Data Engineering*, 22(8), 1093-1109.
- [7] Liu, B., Xiao, Y., Cao, L., & Philip, S. Y. (2010, December). Vote-based LELC for positive and unlabeled textual data streams. In 2010 IEEE International Conference on Data Mining Workshops (pp. 951-958). IEEE.
- [8] Murthy, R., Ikeda, R., & Widom, J. (2010). Making aggregation work in uncertain and probabilistic databases. *IEEE Transactions on knowledge and data engineering*, 23(8), 1261-1273.
- [9] Sun, L., Cheng, R., Cheung, D.W., & Cheng, J. (2010). Mining uncertain data with probabilistic guarantees. In *Proceedings of the 16th ACM SIGKDD international conference on Knowledge discovery and data mining*, 273-282.
- [10] Takruri, M., Rajasegarar, S., Challa, S., Leckie, C., & Palaniswami, M. (2011). Spatio-temporal modelling-based drift-aware wireless sensor networks. *IET wireless sensor systems*, 1(2), 110-122.
- [11] Tsang, S., Kao, B., Yip, K.Y., Ho, W.S., & Lee, S.D. (2009). Decision trees for uncertain data. *IEEE transactions on knowledge and data engineering*, 23(1), 64-78.
- [12] Le, T., Tran, D., Nguyen, P., Ma, W., & Sharma, D. (2011). Multiple distribution data description learning method for novelty detection. *International Joint Conference on Neural Networks*, 2321-2326.
- [13] Yuen, S.M., Tao, Y., Xiao, X., Pei, J., & Zhang, D. (2009). Superseding nearest neighbor search on uncertain spatial databases. *IEEE Transactions on Knowledge and Data Engineering*, 22(7), 1041-1055.
- [14] Zhu, X., Ding, W., Philip, S.Y., & Zhang, C. (2011). One-class learning and concept summarization for data streams. *Knowledge and Information Systems*, 28(3), 523-553.

- [15] Zou, Z., Gao, H., & Li, J. (2010). Discovering frequent subgraphs over uncertain graph databases under probabilistic semantics. In *Proceedings of the 16th ACM SIGKDD international conference on Knowledge discovery and data mining*, 633-642.
- [16] Iam-On, N., Boongeon, T., Garrett, S., & Price, C. (2010). A link-based cluster ensemble approach for categorical data clustering. *IEEE Transactions on knowledge and data engineering*, 24(3), 413-425.
- [17] Boongoen, T., Shen, Q., & Price, C. (2010). Disclosing false identity through hybrid link analysis. *Artificial Intelligence and Law*, 18(1), 77-102.