AWARENESS ABOUT MEDICINAL USES OF COSTUS PICTUS PLANT AMONG DENTAL STUDENTS

Saivarshine¹, Dhanraj Ganapathy², Keerthi Sasan³

Abstract

Costus igneus typically known as searing costus is native to South America ordinarily known as the insulin plant. It is typically grown in gardens mostly as a decorative herb in South India and is further out of control in other areas. It is used in India to combat hyperglycaemia and many other diseases. This survey was performed with purpose of assessing the knowledge and the awareness about the Costus pictus medicinal plant amongst dental students. A cross sectional survey was performed with a self-administered questionnaire with ten questions circulated among 100 dental students. The questionnaire assessed the awareness about Costus pictus plant, their medicinal uses, antidiabetic activity, antioxidant and antimicrobial activity. The responses were recorded and analysed. 93% of the respondents were not aware of medical uses of Costus pictus .95% were not aware of antidiabetic activity of Costus pictus .97 % were not aware of the anti oxidant activity of Costus pictus . Again 97% were not aware of anti microbial activity of Costus pictus. The knowledge and awareness about the medicinal Costus plant was less among dental students and awareness was created about its medicinal uses.

KEYWORDS; Awareness, Costus, dental students, diseases.

Introduction

Costus igneus ordinarily known as searing costus is local to South America ordinarily known as as 'insulin plant.It is generally developed in gardens as decorative plant in South India and furthermore go out of control in numerous places.It is utilized in India to control hyperglycaemia and numerous other illnesses(Jirovetz et al., 2003). It is broadly developed in gardens as decorative plant in South India and furthermore go out of control in numerous places. This plant is used in India to control high blood sugar, and it is realized that diabetic individuals consume one leaf day by day to lower their blood glucose .(Joseph et al., 2017)The plant has a place with the family Costaceae.

¹ Undergraduate student, Department of Prosthodontics, Saveetha Dental College and Hospitals, Saveetha Institute of Medical and Technical Sciences, Chennai, India

ISSN: 1475-7192

² Corresponding Author: Professor &Head of Department, Department of Prosthodontics, Saveetha Dental College and Hospitals, Saveetha Institute of Medical and Technical Sciences, Chennai, India,

Email:dhanrajmganapathy@yahoo.co.in

³ Senior Lecturer, Department of Prosthodontics, Saveetha Dental College and Hospitals, Saveetha Institute of

Medical and Technical Sciences, Chennai, India

Consecutive exploration for phytocompounds of C. igneus leaves uncovered it is wealthy in proteins, iron, and

cancer hindrance agents such as β carotene, ascorbic acid, terpinoids, steroids, α tocopherol, and flavonoids. (Eliza

et al., 2010; Hegde et al., 2016) Explorative phytochemical assessment of Insulin plant uncovered that the leaves

contain many medicinal properties. Examination of progressive concentrates demonstrated nearness of steroids

in concentrates. The ethanolic extract contained alkaloids moreover. The significant segment of the ether

division was α tocopherol, bis (2' ethylhexyl) 1,2 benzene dicarboxylate (59.04%), and ergastanol(S &

Thiruchenduran, 2018)

Stem indicated the nearness of terpenoid conjugate lupeol and steroid conjugate stigmasterol.[8] Bioactive

mixes quercetin, diosgenin, a steroidal sapogenins, were fragmented from the C. igneus rhizome.[9] Trace

basic investigation indicated that the leaves and the rhizomes of C. pictus contains calculable measures of the

components Chromium, Calcium, Manganese, Copper, Potassium, and Zinc. (Talasila et al., 2014) Steam refining

of stem, leaves, and the rhizomes of the C. pictus D.The restorative employments of this plant can possibly treat

numerous oral wellbeing related conditions. This survey was performed with purpose of assessing the

knowledge and the awareness about the Costus pictus medicinal plant amongst dental students.

Materials and method

A cross sectional survey was performed with a self-administered questionnaire with ten questions circulated

among 100 dental students. The questionnaire assessed the awareness about Costus pictus plant, their medicinal

uses, antidiabetic activity, antioxidant and antimicrobial activity. The responses were recorded and analysed.

Results

93% of the respondents were not aware of medical uses of Costus pictus (Fig 1) .95% were not aware of

antidiabetic activity of Costus pictus (Fig 2) .97 % were not aware of the anti oxidant activity of Costus pictus (

Fig.3). Again 97% were not aware of anti microbialactivity of Costus pictus (Fig.4).

5476

Fig.1: Awareness of medicinal uses of Costus pictus

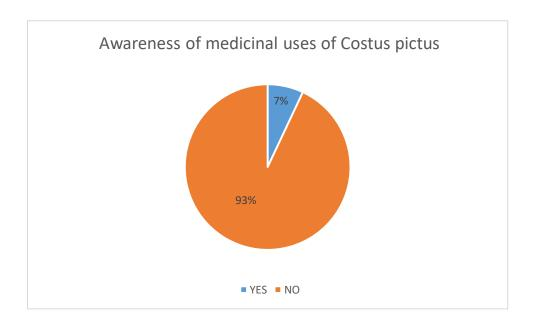


Fig.2: Awareness of antidiabetic activity of Costus pictus

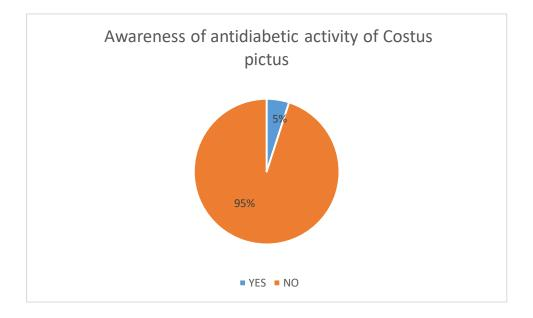


Fig.3: Awareness of anti oxidant activityof Costus pictus

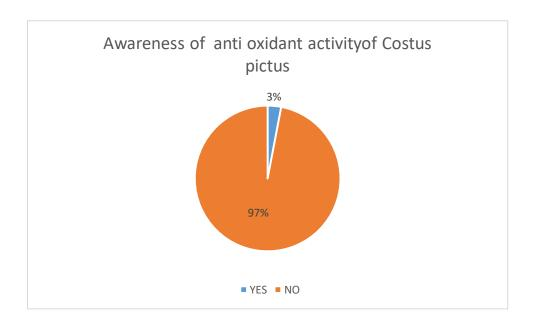
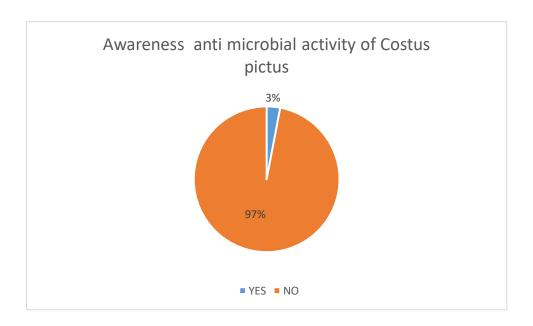


Fig.4: Awareness anti microbial activity of Costus pictus



Discussion

Shetty AJ et al in a clinical investigation detailed patients expending it is possible that one new leaf per day of C. igneus had adequately delivered glycemic control within diabetics. (Shetty et al., 2010) A study assessed the capacity of tea produced using the leaves of C. spicatus to modify glucose related homeostasis in C57BLKS/J (KS) db/db mice, a model of weight actuated hyperglycemia, with dynamic beta cell consumption. Intraperitoneal insulin resistance test after study periods indicated that C. spicatus tea utilization didn't modify insulin affectability, which proposed that at the portion given, tea produced using C. spicatus had no adequacy in the treating obesity instigated hyperglycemia. (Rao et al., 2014)

An examination was done to similarly assess the methanol and watery concentrates of C. igneus leaves in diabetes initiated hyperlipidemia in rodents. The examination uncovered methanol and fluid concentrates at a portion of 200 mg/kg body weight switched the diabetes initiated hyperlipidemia.] Alcoholic concentrate of the C. igneus at the portion of 400 mg/kg (p.o) had altogether diminished the degrees of triglycerides, cholesterol, Low Density Lipoprotein levels in Triton prompted hyperlipidemic rats. (Selim & Al Jaouni, 2016; Shanmugavadivu & Velmurugan, 2018)

An investigation was done to gauge the diuretic impact of a watery concentrate of C. pictus D. The outcomes uncovered that C. pictus prompted a natriuretic impact like furosemide. The fluid concentrate incited an addition in potassium and sodium freedom like the one acquired with furosemide, recommending that it speaks to huge diuresis. (Subramoniam, 2016)

An investigation of alcohol concentrate of leaves of C. mexicanus indicated moderate cancer prevention . In another investigation, methanolic leaf concentrate of C. pictus D. Wear caused critical increment in catalase, glutathione peroxidase, superoxide dismutase, nutrient A, glutathione reductase, nutrient E, nutrient C, and decreased glutathione, and in this way, could be viable in lessening oxidative pressure and free radical intervened maladies. Methanolic concentrates of bloom and stem of C. pictus have in vitro cancer prevention agent action against the oxidative protein harm. Among the concentrates tried for, chloroform concentrate of C. pictus D. Wear bark had high cell reinforcement action. Oral organization of ethanolic concentrate of C. igneus rhizome at 200 mg/kg body weight to diabetic rodents for 30 days actuated a huge cancer prevention agent impact. The bioactive compounds diosgenin and quercetin present in the plant showed cell reinforcement action, which was adequate to turn around oxidative repair in liver, pancreatic and nephrotic tissue of diabetic rodents just as to invigorate glycolytic chemicals and control gluconeogenesis in diabetogenic animals. (Lagnika et al., 2019)

Hostile to microbial movement Methanolic concentrate of C. igneus demonstrated most extreme enemy of bacterial movement against gram positive Bacillus megaterium, Bacillus cerus, Staphylococcus aureus, Streptococcus lactis, Micrococcus leuteus, and gram negative strains Escherichia coli, Pseudomonas aeruginosa, Klebsiella pneumoniae, Enterobacter aerogenes, and Salmonella typhimurium. The segregated compound from the ethanolic concentrate of Costus igneus indicated moderate enemy of bacterial and hostile to parasitic action against Eschericia coli, Staphylococcus aureus, and Candida albicans. Among the concentrates

of different pieces of C. pictus, methanol concentrates of flowers showed most extreme inhibitory action on the development of tried microorganisms, viz., Klebsiella pneumonia, Shigella flexneri, Escherichia coli, Bacillus subtilis, at the grouping of 150 µg/ml. (Nancy et al., 2019; Suganya et al., 2012)

The ethanolic concentrate of leaves of C. pictus was established to have hostility to malignant growth potential in fibrosarcoma cells. All the concentrates of bark had powerful antidisease properties against HT 29 and also A549 cells. (Sathuvan et al., 2012). This study assisted with making awareness about the restorative capability of Costus plant among dental students. Be that as it may, the remedial aftereffects of Costus must be additionally assessed and revalidated through clinical preliminaries. The hypoglycaemic impact of its leaves is at present been tried in hyperglycaemic patients. Studies uncover its function in different ailments, which open newer research domains.

CONCLUSION

The knowledge and awareness about the medicinal Costus plant was less among dental students and awareness was created about its medicinal usesBesides, it clears new roads to investigate the mixes answerable for these remedial impacts in numerous oral sicknesses too.

Funding Support:

The authors declare that they have no funding support for this study.

Conflict of Interest:

The authors declare that they have no conflict of interest.

References

- 1. <u>Eliza, J., Daisy, P., & Ignacimuthu, S. (2010). Antioxidant activity of costunolide and eremanthin isolated from Costus speciosus (Koen ex. Retz) Sm. In *Chemico-Biological Interactions* (Vol. 188, Issue 3, pp. 467–472). https://doi.org/10.1016/j.cbi.2010.08.002</u>
- 2. <u>Hegde, P. L., Harini, A., Kumar, K. N. S., & Rao, P. N. (2016). Macro-microscopy and TLC atlas of leaves of Costus igneus Nak. In *Journal of Ayurveda Medical Sciences* (Vol. 1, Issue 1, pp. 05–11). https://doi.org/10.5530/jams.2016.1.3</u>
- 3. <u>Jirovetz, L., Buchbauer, G., Shahabi, M., Shafi, P., & Rajeeve, K. (2003). Medicinal used plants from India: analysis of the essential oils of Sphaeranthus indicus flowers, roots and stems with leaves. In *Scientia Pharmaceutica* (Vol. 71, Issue 3, pp. 251–259). https://doi.org/10.3797/scipharm.aut-03-23</u>
- 4. Joseph, B., Jacob, S., Gupta, N. K., Kuruvilla, B. T., Benny, M., & Antony, B. (2017). PHARMACOEPIDEMIOLOGICAL SURVEY ON THE USE OF COSTUS PICTUS (INSULIN PLANT) IN CENTRAL KERALA. In *International Journal of Pharmacy and Pharmaceutical Sciences* (Vol. 9, Issue 4, p. 73). https://doi.org/10.22159/ijpps.2017v9i4.16492
- 5. Lagnika, L., Tiko, G. H., Adamou, R., O., A. M., Medjigb, A. A., Sanni, A., & Djogb&eacu, L. S. (2019).

 Antiplasmodial, Antioxidant, Hemolytic Activities and Acute Toxicity of Costus afer Ker Gawl (Costaceae)

- <u>Used in Malaria Healing in Benin. In Research Journal of Medicinal Plants</u> (Vol. 14, Issue 1, pp. 24–34). https://doi.org/10.3923/rjmp.2020.24.34
- 6. Nancy, A., Professor, A., Department of Anatomy, Mahatma Gandhi Medical College & Research Institute, Sri Balaji Vidyapeeth (Deemed to be university), Puducherry, India, Raj, J. B., Manimekalai, K., Department of Physiology, Mahatma Gandhi Medical College & Research Institute, Sri Balaji Vidyapeeth (Deemed to be university), Puducherry, India, Department of Pharmacology, Mahatma Gandhi Medical College & Research Institute, Sri Balaji Vidyapeeth (Deemed to be university), Puducherry, & India. (2019). Comparative Evaluation Of The Hepatoprotective Effect Of Costus Pictus D Don Methanolic Leaf Extract And Silymarin On Paracetamol Induced Liver Damage In Albino Wistar Rats. In *International Journal of Anatomy and Research* (Vol. 7, Issue 3.1, pp. 6722–6726). https://doi.org/10.16965/ijar.2019.206
- 7. Rao, H., Rao, P., & Hegde, P. (2014). A review on Insulin plant (Costus igneus Nak). In *Pharmacognosy Reviews* (Vol. 8, Issue 15, p. 67). https://doi.org/10.4103/0973-7847.125536
- 8. Sathuvan, M., Vignesh, A., Thangam, R., Palani, P., Rengasamy, R., & Murugesan, K. (2012). In Vitro Antioxidant and Anticancer potential of Bark of Costus pictus D.DON. In *Asian Pacific Journal of Tropical Biomedicine* (Vol. 2, Issue 2, pp. S741–S749). https://doi.org/10.1016/s2221-1691(12)60307-4
- 9. Selim, S., & Al Jaouni, S. (2016). Anti-inflammatory, antioxidant and antiangiogenic activities of diosgenin isolated from traditional medicinal plant, Costus speciosus (Koen ex.Retz.) Sm. In *Natural Product Research* (Vol. 30, Issue 16, pp. 1830–1833). https://doi.org/10.1080/14786419.2015.1065493
- 10. <u>Shanmugavadivu, M., & Velmurugan, B. K. (2018)</u>. <u>Antibacterial activity and Antidiabetic activity of Costus igneus, Gymnema sylvestre and Ocimum sanctum. In *International Journal of ChemTech Research* (Vol. 11, Issue 10, pp. 126–134). https://doi.org/10.20902/ijctr.2018.111016</u>
- 11. Shetty, A., Choudhury, D., Rejeesh, Nair, V., Kuruvilla, M., & Kotian, S. (2010). Effect of the insulin plant (Costus igneus) leaves on dexamethasone-induced hyperglycemia. In *International Journal of Ayurveda Research* (Vol. 1, Issue 2, p. 100). https://doi.org/10.4103/0974-7788.64396
- 12. S, T., & Thiruchenduran, S. (2018). Synthesis, Characterization, Antimicrobial and Antioxidant Assay of Costus Igneus Bio-Active Compounds Loaded Zinc Nanoparticles for Nano and Bioactive. In *Research in Medical & Engineering Sciences* (Vol. 5, Issue 5). https://doi.org/10.31031/rmes.2018.05.000624
- 13. Subramoniam, A. (2016). Anti-Diabetes Mellitus Plants: Active Principles, Mechanisms of Action and Sustainable Utilization. CRC Press.
- 14. Suganya, S., Narmadha, R., Gopalakrishnan, V. K., & Devaki, K. (2012). Hypoglycemic effect of Costus pictus D. Don on alloxan induced type 2 diabetes mellitus in albino rats. In *Asian Pacific Journal of Tropical Disease* (Vol. 2, Issue 2, pp. 117–123). https://doi.org/10.1016/s2222-1808(12)60028-0
- 15. <u>Talasila, E. G. K., Bavirisetti, H., Chimakurthy, J., & Candasamy, M. (2014). Effect of Costus igneus: The insulin plant, on prediabetes and diabetes in neonatal streptozotocin rats. In *Journal of Health Sciences* (Vol. 4, Issue 3, pp. 162–168). https://doi.org/10.17532/jhsci.2014.163</u>