SMART ELECTRICITY THEFT ESTIMATION USING ANDROID

¹K.B.Sai Aravind, ²Dr.J.Mohana

Abstract--In this paper, we implement a system that calculates the unit of current consumption through the unit of current and voltage sensors. The sensor is mounted in the EB meter. This paper proposes the smart energy meter with reading indicator using IoT built to decrease the bill for power consumption by providing the consumer with a warning message for the energy meter reading before raising the unit charge. We can get current consumption by gaining the sensor value. Upon receiving current consumption, the unit given to specific user will be that by Arduino UNO. The unit is known as numerical value. This will intimate the user via IoT module and Android Mobile if the device is reduced to minimum value. If the user wants to add more units to the EB list, he / she must send a message. The required value is sent to the Arduino controller via IoT modem from the EB section. The Arduino UNO will increase the unit in the memory from the value obtained. Thus the process of recharging is done quickly with less manual interactions. Our system can be used for industrial control, medical system and management of access. Live meter reading from the energy meter activated by IoT is regularly forwarded back to this billing point and this information are stored in a database. The customer can also monitor the electricity status from anywhere. It makes the measurement readings easy to take precision.

Keywords--Iot, Home, Sensors, Arduino UNO, WSN.

I INTRODUCTION

E-meter advancement has advanced essentially from what it was more than 80 years earlier. From the principal huge meters with generous magnets and twists, there have been various advancements that have realized size and weight decline despite progress in incredible features and conclusions. Goals and precision of the meter have seen considerable upgrades throughout the years. Presentation of the computerized meter in the later piece of a century ago has totally changed the manner in which Electrical parameters are estimated. Beginning with Voltmeters and Ammeters, the computerized E-meter has vanquished the whole range of estimating instruments because of their points of interest like simplicity of perusing, better goals and tough development. Of specific criticalness is the presentation of the Electronic Energy Meter in the mid-eighties. Presently a days, the vitality utilization and vitality conveyance has gotten a major subject for conversation on account of colossal contrast in vitality creation and utilization. Right now, shoppers are confronting such a large number of issues because of the continuous influence disappointments; another significant explanation behind influence slices is because of the un-constrained vitality utilization of rich individuals. Right now, limit the force slices and to disseminate the vitality similarly to all zones, some limitation ought to have over the force utilization of every single vitality shopper, and as per that the

Received: 23 Dec 2019 | Revised: 05 Jan 2020 | Accepted: 27 Feb 2020

¹Professor, Department of CSE, RISE Krishna Sai Prakasham Group of Institutions, Ongole, AP, India, Email: ratnajoyal@gmail.com

²Research Scholar, Department of CSE, Sri Satya Sai University of Technology & Medical Sciences, Sehore, Bhopal, MP, India, Email:lokaiah75@gmail.com

Government should actualize an arrangement, by presenting Autonomous Energy Meters wherever in residential area. Consequently, the need has come to think on this line and an answer must be risen out. Savvy vitality meter can undoubtedly take readings and we can lessen the miss utilization of intensity and furthermore here we significantly decline the bill of client by cautioning them with an alarm message before multiplying the unit charge.

II RELATED WORK

I[1] A.Vijayaraj, R.Saravanan has overseen "Motorized EB BILLING SYSTEM USING GSM What's more, AD-HOC WIRELESS ROUTING," with the guide of a RF framework, the focal EB office has brief access to all client homes for one area. With the guide of radio recurrent structure the power bill(EB) office will locate a useful speed for every client. At the backend stockpiling charge, the shopper must process the understanding that the machine ate up and these bills must show up on the LCD.

[2] Irfan Quazi, Sachin Kumar Gupta and Rajendra Prasad have dealt with "Prepaid Energy Meter dependent on AVR Microcontroller", These are different impediments in customary circuits so prepaid framework where developed and these frameworks diminished the wastage of power to a enormous extent, Here GSM is utilized for legitimate usage of prepaid vitality meter through SMS.

[3] Deepakraj Sahu and Chaitanya Prasad Murmu have tackled "A REMOTE ELECTRICITY BILLING Framework". In prepaid we can set the edge regard likewise, in the occasion that sense regards crosses the limit, by then alerts message will send and if any individual not deals with tab and worth crosses beyond what many would consider possible then thus the power supply will isolate

[4] M.R.M.S.B. Rathnayaka, I.D.S. Jayasinghe, EnitJayanth, S.I Swarnajith have managed "Adaptable Based Electricity Billing System (MoBEBIS)". A structure subject to adaptable to catch, methodology and give information on customer about bill exhausted. As unit exhausted picture gets get all information is assembled picture getting ready strategy will be done in the flexible device and these numerical worth can be sent to the customer.

[5] Gobhinath. S, Gunasundari. N and Gowthami. P has handled "Web of Things (IOT) Based Energy Meter". The PIC-16F877A Microcontroller learning cost and showed up in LCD and back to back correspondence has been utilized to interface with the virtual terminal.

[6] Prof. S.R.Kurkute, Gopal Girase, Prashant Patil recommended that Automatic Energy Meter Reading framework (AEMR) routinely read the vitality meter and compute aggregate sum of bill at the set dead line and sends the message to specialist co-op.

III EXISTING SYSTEM

In existing framework for assortment of vitality utilization information is that the delegates of Tamil Nadu Electricity Board month to month comes and visit each private, take the preview and corporate and physically peruses the utilization information from the meter.

This assembled data is recorded on a touch of paper close by a review of the meter finally submitted to the local Tamil Nadu Electricity Board office. There after the authority's examined the portrayal and meter readings and a while later offers it to the close by programming for charge checks and period of bill. We as a purchaser by then make the portion for the got bill.

A. Disadvantages

- Electric bills are not looked after appropriately
- Human need is required.

Can't regulate industry and home electricity cap.

IV PROPOSED SYSTEM

In proposed System, we can without much of a stretch discovered force robbery. Let consider we get the fixed pace of units from the transformer and afterward that will have the option to part into isolated units (Houses). In instance of there any crisscross emerge while compute the unit rate from fundamental supply(Transformer) to isolate unit (Home unit) implies we can ready to effortlessly think about the force burglary. The pace of utilization will be shown by utilizing Android Mobile.

On the off chance that a territory endured by Power shut down issue implies every single unit get an alarm. On the off chance that the client neglects to make an installment for utilization of Current rate inside a cutoff time implies naturally power supply goes on specific home will be OFF Mode after make an installment just the force supply will be ON.

In the event that we expected to fix default unit to isolate units, for a model every unit fixed with 2500Watts methods while arrived at 2000Watts it gets a caution and afterward, consequently the progression of intensity will be ended.

Advantas

- Automation has been assessed. Along these lines, the possibility of human blunder and debasement will be diminished.
- In the amazingly terrible climate conditions like overwhelming day off, storm, and so forth the framework won't hamper on gathering.
 - Illegal Social action maintained a strategic distance from (Power Theft).

V BLOCK DIAGRAM

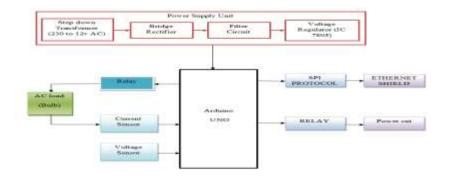


Figure 1: Block Diagram - Main Unit

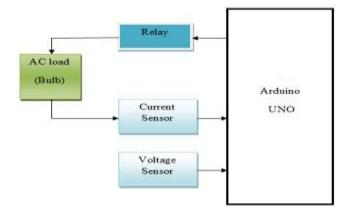


Figure 2: Block Diagram –Server Unit



Figure 3: Receiver Unit

VI MODULE DESCRIPTION

A. Arduino UNO

Arduino microcontroller is open source PC rigging and programming affiliation, undertaking, and client arrange framework that structures and makes single-board microcontrollers and microcontroller packs for building modernized gadgets and natural things that can recognize and control addresses as of now. The undertaking's things are passed on as open-source equipment and programming, which are endorsed under the GNU Lesser General Public License (LGPL) or the GNU General Public License (GPL), allowing the formation of Arduino sheets and programming dispersing by anybody. Arduino sheets are accessible monetarily in preassembled structure, or as do-it-without anyone's help (DIY) units. Arduino board plans steady for an assortment of chip and controllers. The sheets are connected with sets of front line and clear information/yield (I/O) sticks that might be interfaced to different increase sheets (shields) and different circuits. The sheets highlight back to back correspondences interfaces, including Universal Serial Bus (USB), Serial Peripheral Interface (SPI) on explicit models, which are

likewise utilized for stacking programs from PCs. The microcontrollers are usually changed utilizing a language of highlights from the programming dialects C and C++.




Figure 4. Arduino UNO

B. Power Supply Unit

The DC power supply unit is changed over to each phase in an electronic framework. In this way an obligatory necessity for this stages will be the DC power supply circuit. All low force framework can be run with a battery. Be that as it may, for long time working gadgets, batteries could end up being expensive and entangled. The best technique utilized is as an unregulated force supply – a blend of a stage down transformer, connect rectifier and an electrolyte channel.

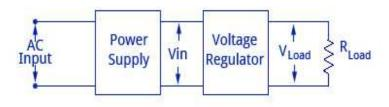


Figure 4. Power supply Unit

C. Voltage Sensor

The voltage Sensor utilizes just electronic parts. The voltage to be estimated is straightforwardly applied to the sensor terminals: +HT (positive high voltage),- HT (negative high voltage or ground) the essential voltage experiencing a protected Amplifier, is changed over into the yield current Is relatively to the info signal. The force supply of the essential segment of this sensor is galvanic protected. This guideline is called static voltage detecting.



Figure 5: Voltage Sensor

D. Relay

A Relay is only an electrically worked change to control engine, and so on. Different trades utilize an electromagnet to work a switch, yet other working measures are in addition utilized, for example, strong state moves. Moves are utilized where it is basic to control a circuit by an other low-power signal, or where a few circuits must be obliged by one sign. The fundamental trades were utilized in long segment convey circuits as intensifiers: they repeated the sign rolling in from one circuit and re-transmitted it on another circuit. Moves were utilized comprehensively in phone trades and early PCs to perform sensible endeavors.



Figure 6: Relay

E. SPI Protocol

Consecutive Peripheral Interface (SPI) is an interface transport normally used to send data among microcontrollers and little peripherals, for instance, move registers, sensors, and SD cards.

F. Current Sensor




Figure 7: Current Sensor

A flow sensor is a device that perceives electric stream (AC or DC) in a wire, and makes a sign comparing to it. The created sign could be basic voltage or present or even mechanized yield. It might be then used to show the

intentional current in an ammeter or can be taken care of for extra assessment in a data acquisition system or can be utilized for control reason.

G. Ethernet Shield

The Arduino Ethernet Shield permits an Arduino board to associate with the web alliance. It depends upon the Wiznet W5100/W5200 ethernet chip giving a structure (IP) stack arranged for both TCP and UDP. Utilize the Ethernet library to make draws which join forces with the web by strategies for a RJ45 Ethernet jack.



Figure 8. Ethernet Shield

VII RESULT AND DISCUSSION

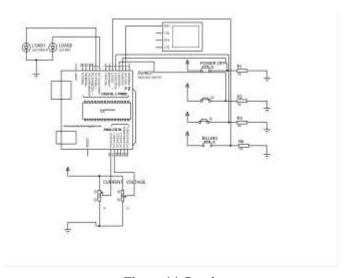


Figure 14. Result

In Fig 9, It shows that simualiton circuit for this method.

VIII CONCLUSION

In the sharp city movement, our undertaking is centered around the web accessibility and frameworks organization factor of the IoT .In this system, an imperativeness and power usage calculation reliant on the checking of arrangement beats is organized and completed using ATMEGA328P based Arduino Microcontroller unit in introduced structure space. In the proposed work, IoT and Microcontroller based meter examining structure is expected to steadily screen the meter scrutinizing and master association can isolate the power source at whatever

point the customer doesn't deal with the month to month tab and moreover it sheds the human affiliation, passes on incredible meter scrutinizing, prevent the charging bungle

REFERENCES

- 1. Vijayaraj, A. and Saravanan, R.. Automated EB billing system using GSM and ad-hoc wireless routing. International Journal of Engineering and Technology, 2(5), pp.343-347,2010.
- Quazi, Irfan, Sachin Kumar Gupta, and Rajendra Prasad. "Pre-paid energy meter based on AVR microcontroller." International Journal of Engineering Research and Applications (IJERA) 1, no. 4 1879-1884, 2018.
- 3. Sahu, Deepakraj, and Chaitanya Prasad Murmu. "A Remote Electricity Billing System." PhD diss., 2012.
- Rathnayaka, M. R. M. S. B., I. D. S. Jayasinghe, Swarnajith EnitJayanth, Manamendra SI, and Wimalaratne G. MASC. "Mobile based electricity billing system (MoBEBIS)." International Journal of Scientific and Research Publications 3, no. 4,1-5,2013.
- 5. Gobhinath.S, Gunasundari.N, Gowthami.P "Internet of Things (IOT) Based Energy Meter", International Research Journal of Engineering and Technology (IRJET) e-ISSN: 2395-0056
- Anushree, S. V., and T. Shanthi. "IoT Based Smart Energy Meter Monitoring and Theft Detection Using ATMEGA." International Journal of Innovative Research in Computer and Communication Engineering 4, no. 11, 19801-1980S,2016.
- 7. Kurkute, S. R., Gopal Girase, and Prashant Patil. "Automatic energy meter reading system using GSM technology." Telecommun. Syst 4, no. 3,2016.
- 8. Sahani, Birendrakumar, Tejashree Ravi, Akibjaved Tamboli, and Ranjeet Pisal. "IoT based smart energy meter." International Research Journal of Engineering and Technology (IRJET) 4, no. 04, 96-102, 2017.
- 9. Leelavathi, M., and K. Aswini. "Smart Energy meter with reading indication using GSM." IRJET 2,2015.
- Dr. Dilip D. Chaudhary, Sudarshan Vitthal Gite, "Smart Electric Meter Reading and Monitoring," IJAREEIE,2016.
- 11. Vani, G., and V. Usha Reddy. "Application of Smart Energy Meter in Indian Energy Context." IOSR Journal of JEEE 10, no. 3, 07-13,2015.
- 12. Rastogi, Shikha, Manisha Sharma, and Pratibha Varshney. "Internet of Things based smart electricity meters." International Journal of Computer Applications 133, no. 8, 13-16,2016.
- 13. Nemani, Sagar Venkateshwar, Divyanshu Shahi, and I. K. Vibhav. "Design and Implementation of Digital Energy Meters with Power Factor Measurement and Load Indication Feature." IEEE 8th Power India International Conference (PIICON), pp. 1-6,2018.
- 14. Maharaja, D., & Shaby, M. (2017). "Empirical Wavelet Transform and GLCM Features Based Glaucoma Classification from Fundus Image." International Journal of MC Square Scientific Research, 9(1), 78-85.
- 15. Saravanan, N. (2013). "Hand Geometry Recognition based on optimized K-means Clustering and Segmentation Algorithm." International Journal of MC Square Scientific Research, 5(1), 11-14.