REVIEW PREDICTION USING SENTIMENTAL ANALYSIS FOR MULTIPLE E-SHOPPING WEBSITES

¹A.Rifana Banu, ²B.ShanmugaSundari, ³R.Meenakshiammal, ⁴L.Paul Jasmine Rani

ABSTRACT-- Digital reviews play a crucial role in enhancing global communications Therefore the (digital reviews) sellers are sometimes benefitted, but always the loss is for the customers (online purchasers) due to the fake data.. E-commerce acts like Amazon, Flipkart, etc. provide a platform to consumers to share their experience and provide real insights about the achievement of the product to future buyers. In order to extract valuable insights from an outsized set of reviews, classification of reviews into negative and positive sentiment is needed. Sentiment Analysis may be a computational study to excerpt subjective information from the text. In this work, Sentiment analysis or opinion mining is one of the primary tasks of NLP (Natural Language Processing). In recent years, to review any product or about web site Sentiment analysis play a vita role. In this paper, we focus to implements the matter of sentiment polarity categorization, which is surrounded by the elemental problems of sentiment analysis. polarity categorization is proposed in a general process for sentiment with detailed process descriptions. Usage of data in this study are online product reviews collected from various e-shopping websites like Amazon.com, Flipkart, epay and etc. Product reviews were pre-processed using text processing techniques. In pre-processing, the Product review files are generated as a flat-file. The flat file is tokenized into sentences and the keywords are listed after removing the stop words. We have identified the frequency of each word and extracts the topic which has the highest frequency count. Similar comments in each topic are clustered and then the clustered words are classified into positive or negative comments. The classified comments are generated as a chart for straightforward visualization.

KEYWORDS-- review prediction using sentimental analysis For multiple e-shopping websites

I. **INTRODUCTION**

Sentiment analysis (also known as: sentiment mining, sentiment classification, opinion mining, subjectivity analysis, appraisal extraction or review mining, and in some cases polarity classification) can be handled with the computational handling of subjective, sentiment, and opinion in the text. It plans to understand the opinion or attitude of a writer with reference to a particular topic or goal.

The opinion mining is very much useful in ecommerce websites, furthermore advantageous with individual. An ever increasing amount of results are saved on the online also because the amount of individuals would collecting items from web are increasing, as a result, the users reviews or posts are

¹ PG Student PET Engineering College

² Professor of CSE Department PET Engineering College

³ Professor of CSE Department Rohini College of Engineering & Technology

⁴ Asso Prof/CSE Rajalakshmi Institute of Technology

increasing everyday. The reviews close to shipper sites to express their feeling. Any organization for instance, web forums, discourse groups, blogs etc., there'll be an in extent add up for information. Records identified with items on the online, which are useful to both makers and clients. The process of finding user opinion about the problem or product or subject is named as opinion mining. It also can be defined because the process of automatic extraction of data by means of opinions expressed by the user who is currently using the merchandise about some product is called as opinion mining. The emotions are separated out from the extracted opinions is called as Sentiment Analysis. The objective of Sentiment Analysis and opinion mining is to form computer ready to recognize and express feelings. This work intensifies on mining Product reviews from the college websites, which allows user to openly write the view. It naturally extracts the reviews from the website. To allot the review as positive and negative review it uses machine learning algorithm. At the finish we've used quality metric parameters to live the act of whole algorithm.

II. LITERATURE REVIEW

In [1], the authors have proposed Product review Evaluation may be a necessary a part of any institute to take care of and monitor the tutorial quality of the system. Traditionally, a questionnaire based system is employed to guage the performance of teachers of an institute. Here, they propose an automatic evaluation system supported sentiment analysis, which shall be more versatile and meaningful than existing system. In their proposed system, Product review is collected within the sort of running text and sentiment analysis is performed to spot important aspects along side the orientations using supervised and semi supervised machine learning techniques. However the knowledge we get, could also be very subjective or person based, to urge correct information about products and services, we'd like sizable amount of opinions.

In [2], they have presented machine learning and sentiment analysis principles to assess the correlation bounded by "public sentiment" and "market sentiment". We need twitter data to conclude public mood and use the anticipated mood and former days DJIA values to think the stock swap movements. In that paper, they tested a hypothesis promoted the assumption of behavioral economics, that the emotions and moods of people affect their decison making process, thus, appear in a direct correlation between "public sentiment" and "market sentiment". They performed sentiment analysis on publicly available Twitter data to seek out the general public mood and therefore the degree of membership are within 4 classes - Alert, Calm, Happy and type In [3], they have proposed of this Guide is to help higher education institutions make the best use of their student Product review. This guide is based on a HEFCE funded project undertaken by the Centre for Higher Education Research and Information (CHERI). The purpose of this Guide is to help higher education institutions make the best use of their student Product review. All institutions collect Product review from their students and in many different forms. They use it to improve the quality of the education they provide. In recent years, there has been a shift in the balance between informal and formal types of student Product review with a greater emphasis on the latter. Now, new devolved sorts of national quality assurance promise to offer a crucial role to students and there's also an expectation that information from student Product review will be wont to inform the alternatives of scholars when applying to education .

Thus, because the importance attached to student Product review increases, ensuring that Product review is collected effectively and used wisely becomes an increasing priority for education institutions. This Guide draws on the experiences of the sector to highlight some of the good practices that exist as well as some of the problems that institutions are experiencing in using student Product review. Its focus is upon the use of student Product review for the purpose of enhancing the quality of teaching and learning. Other purposes are acknowledged but are not the main emphasis of this publication. Data mining related survey present in [4].

In [5], the authors have proposed Substantial efforts are made recently to match the effectiveness of traditional course formats to alternative formats (most often, online delivery compared to traditional on-site delivery). This study explores, not the delivery format but rather the evaluation format. It analyzes traditional paper and pencil methods for course evaluation with electronic methods. Eleven instructors took part in the study. Each instructor taught two sections of an equivalent course; at the top, one course received a web evaluation, the opposite standard pencil course and paper In [6], the authors have proposed using opinion mining with sentiment analysis to develop a teacher's performance evaluation tool. The study helps to recognizes the strengths and weaknesses of the faculty members based on the positive and negative Product review of the students either in English or in Filipino language. The proposed system computes the sentiment score from the numerical response and qualitative data valuating from the quantitative data of teachers evaluation. It will also graphically perform the evaluation result including the percentage of positive and negative Product review of the students. Thus, the educators and school administrators will be more familiar about the sentiments and interests of the students. In [7], they have proposed Universities collect qualitative and quantitative Product review from students upon course completion in order to improve course quality and students' learning experience. Combining program-wide and module-specific questions, universities collect Product review from students on three main aspects of a course namely, teaching style, content, and learning experience. The Product review is collected through both qualitative comments and quantitative scores. Current methods for analyzing the scholar course evaluations are manual and majorly specialise in quantitative Product review and come short of an in-depth exploration of qualitative Product review.

In [8], the authors have proposed Twitter is a micro blogging site in which users can post updates (tweets) to friends (followers). It has become an endless dataset of the so-called sentiments. In this paper, we introduce an approach to selection of a replacement feature set supported Information Gain, Bigram, Object-oriented extraction methods in sentiment analysis on social networking side. In addition, we also proposes a sentiment analysis model supported Naive Bayes and Support Vector Machine. Its purpose is to analyze sentiment more effectively. This model determined to be highly effective and accurate on the analysis of feelings.

In [9], the authors have proposed Students' real-time Product review has numerous advantages in education, however, analysing Product review while teaching is both stressful and time consuming. To address this problem, we propose to analyse Product review automatically using sentiment analysis. Sentiment analysis is domain dependent and although it's been applied to the tutorial domain before, it's not been previously used for real-time Product review. To find the best model for automatic analysis we look at four aspects:

pre-processing, features, machine learning techniques and the use of the neutral class. We found that the very best result for the four aspects is Support Vector Machines (SVM) with the very best level of preprocessing, unigrams and no neutral class. In [10], the authors have described for polarity classification of financial news articles by a rule-based sentiment analysis algorithm. The system utilizes a previous polarity lexicon to classify the financial news articles into positive or negative. Sentiment composition rules are wont to determine the polarity of every sentence within the news story, while the Positivity/Negativity ratio (P/N ratio) is employed to calculate the sentiment standards of the overall content of each news article. The performance of the Sentiment analyser was evaluated employing a dataset of manually annotated financial news articles collected from various online financial newspapers.

III. METHODOLOGY

We have collected data for study purpose form amazon dataset. The data has Product review possessed from students there are 1501 records." Microsoft Excel" is the tool used for analysis. We uses sentiment analysis for studying the merchandise review. Newly, many websites inspired researchers for literal and switching their views, opinions and suggestions associated with scientific papers. Sentiment analysis desires at certain attitude of a writer with reference to some topics or the general sentiment polarity of a text, like negative or positive. Sentiment polarity and Sentiment score are the two major issues by Sentiment analysis. Sentiment polarity will be either positive or negative which is a binary value.

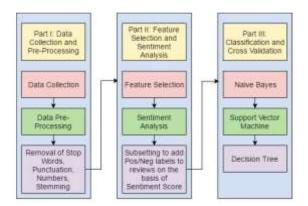


Figure 1: Proposed Framework

Only negative and positive sentiment orientation has been acknowledged for classification of reviews in this research. We have used tools such as excel for analysis and similarly we can use Python tool also. The methodology we used here is sentiment analysis, the sentiment analysis also can be applied on various twitter data to understand about various trends, polarity and that we can analyze public opinion, it can also be applied on various reviews data, to review customer surveys, public talks on a product. On other hand, we can invent another approach within the mining of sentiment on the online. Web opinion mining mainly aims at extracting summarize, and records various aspects of subjective information on online. This can prove advantageous for advertising companies or trend watchers. By a synopsis of Sentiment analysis

defection that refers to the use of natural language processing, text analysis and computational linguistics to identify and extract subjective information in source materials.



Figure 2: System Flow Diagram

- In Figure 2, a universal model of feature extraction from opinion information is demonstrated, essentially the information database is built,
- next POS tagging is performed on the fake review, next the features are dragged out using grammar rules such as adjective with noun or so on, as nouns are considered as features and adjectives are considered as sentiment words.
- Next notion of words are obtained by its polarity identification. For accuracy some models also calculate sentence polarity.
 - At last all the results are combined to obtain briefly.

The overview of the methodology that has been wisely used for validating and developing the prediction models are followed below.

- i. Preprocessing of data is done and the features are isolated.
- ii. The word vector is developed for data model I using attributes, unigram similarly using
- iii. product attributes as features, data model II is developed using bigram and unigram and data model III using trigram ,bigram and unigram features.
- iv. feature set.
 - a. Machine Learning model is constructed.
- v. Prediction of the class (positive, negative or neutral) for each review is done on the
- vi. test data set.
- vii. With actual values obtained, the prediction results are compared.
- viii. The various quality parameters are evaluated and the prediction results are compared.

DATA SOURCE

For any consumer to make an effective decision on buying a product, online product reviews serve as excellent sources. The consumer can get product related information through online reviews. Star ratings of a product serves as an excellent cues for decision making as they provide a quick indication of a review.

Data preparation

The sentiment data set contains a set of product review used in this work sentences which were categorized as negative, positive or neutral class. In neutral class not all sentences have sentiments so it is important. The neutral class mostly not considered between positive and negative classes, but also as a class that which majorly denotes the lack of sentiment. We force the words to be split as either positive class or negative class leaving no room for neutrality in binary classes. This further leads to over fitting and it becomes vulnerable to situations where due to randomness, a particular neutral word repeats more times in positive or negative class examples. For constructing the dataset, we collected data from amazon dataset.

Then the Product reviews are extracted and sentiment class is assigned based on the review score in the data format (sentiment class is positive if review score is >3, if review score is < 3 the class label is assigned negative or else the class label is assigned neutral). Amongst 121 Product review sentences, 9 are positive reviews, 13 are negative reviews and 99 are neutral review sentences.

Feature Extraction

The product attributes in the review sentences are to be collected by part of speech (POS) tagging by considering each of positive, negative and neutral class reviews. The main aim is to extract the features about a particular product and to analyze the features which people like or dislike. It is also important to identify the product features that people are interested in discussing. These product features contribute to the crucial step. For example, consider a sentence from the reviews of a digital camera:

"The staffs Teaching is very clear."

In the above sentence, it is clear that the user is convinced with the quality of the picture of the camera. Here the user talks about picture which is considered as a feature. In certain product review sentences, features are explicitly stated whereas in some reviews, it is very hard to find the feature as they are implicit. In our research, we have focused only on the explicitly stated features and are identified by noun or noun phrases. The identification of implicit features are left for future work. Usually nouns or noun phrases in review sentences are considered as product features. For this research, we extracted only noun phrases from a document based on the consideration that the feature terms are nouns. The NLP Stanford parser has been used to parse each review and to split text into sentences and for each word POS tag is produced.

In review database all sentence considered for review processing along with the POS tag information of each word in the sentence are stored. The generation of frequent features is the next step. They create a transaction file for this purpose. Only preprocessed nouns/noun phrases of the sentence will be contained in transaction file. By association mining all the frequent pattern item sets are identified. An item set is a set of words that occurs together in a paragraph. The need for using association mining in this process is to identify the frequent item sets that are likely to be product features. The infrequent noun or noun phrases are expected to be non-product features. Apriori

algorithm is applied on the transaction set of nouns/noun phrases. Each resulting frequent item set is a possible feature, if minimum support of the product review sentences are more than 1%. All the candidate frequent features generated association mining are not genuine features. Compactness pruning and redundancy pruning are used to discard the unlikely features. For redundancy pruning a support lower than the minimum p-support of three is used.

Classifiers

Models for categorization of text are: Naïve Bayesian, Support Vector Machine, kNN, Decision Tree and MLP.

NAIVE BAYES

Naive Bayes may be a statistical classification technique supported Bayes Theorem. It is one among the only supervised learning algorithms. Naive Bayes classifier is that the fast, accurate and reliable algorithm. Naive Bayes classifiers have high speed and accuracy on large datasets.

Naive Bayes classifier calculates the probability of an occasion within the following steps:

- Step 1: Calculate the previous probability for given class labels
- Step 2: Find possible probability with each attribute for each class
- Step 3: Put these value in Bayes Formula and calculate last probability.
- Step 4: See which class has a bigger probability, given the input belongs to the higher probability class.

SVM

Support vector machines are supervised learning models with affiliated learning algorithms that analyze data and recognize patterns, used for classification and multivariate analysis in machine learning. Given a group of coaching examples, each marked as belonging to at least one of two categories, an SVM training algorithm builds a model that assigns new examples into one category or the opposite, making it a no probabilistic binary linear classifier. An SVM model may be a representation of the examples as points in space, mapped in order that the samples of the separate categories are divided by a transparent gap that's as wide as possible. New examples are then mapped into that very same space and predicted to belong to a category supported which side of the gap they fall on. the most advantage of the SVM network used as a classifier is its excellent generalization ability and very powerful learning procedure, resulting in the worldwide minimum of the defined error function. SVMs are often wont to solve various world problems: Classification of images also can be performed using SVMs. SVMs also are useful in life science to classify proteins with up to 90% of the compounds classified correctly. Advantages of SVM is below

- Effective in high dimensional spaces.
- Still there are adequate in cases where number of dimensions is greater than the number of samples.
- Usage of subset of training points in the decision function (called support vectors), so it is also memory efficient.
- Versatile: various *Kernel functions* can be specified for the decision function. Common kernels are implemented, but it is also possible to specify custom kernels

kNN

K-nearest neighbors (KNN) algorithm uses 'feature similarity' to predict the values of latest datapoints which further means the new datum are going to be assigned a worth supported how closely it matches the points within the training set. we will understand its working with the assistance of following steps –

- Step 1 For implementing any algorithm, we'd like dataset. So during the primary step of KNN, we must load the training also as test data.
 - Step 2 Next, we'd like to settle on the worth of K i.e. the closest data points. K are often any integer.
 - Step 3 for every point within the test data do the subsequent –
- 3.1 Calculate the space between test data and every row of coaching data with the assistance of any of the tactic namely: Euclidean, Manhattan or Hamming distance. the foremost commonly used method to calculate distance is Euclidean.
 - 3.2 Now, supported the space value, sort them in ascending order.
 - 3.3 Next, it'll choose the highest K rows from the sorted array.
- 3.4 Now, it'll assign a category to the test point supported most frequent class of those rows.

Step 4 - End

Decision Tree

A decision nodes encompassing like hierarchical tree structure for defining attributes and edges for denoting attribute values. This defines within the sort of a tree allows to construct decision rules that classify new instances of the data.

MLP

In the Multilayer perceptron, there can quite one linear layer (combinations of neurons). If we take the straightforward example the three-layer network, first layer are going to be the input layer and last are going to be output layer and middle layer are going to be called hidden layer. We feed our input file into the input layer and take the output from the output layer, we will increase the amount of the hidden layer the maximum amount as we would like , to form the model more complex consistent with our task

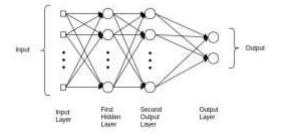


Figure 3 MLP Architecture

The most typical neural network model is Feed Forward Network. Its goal is to approximate some function f(). Given, for example, a classifier $\mathbf{y} = \mathbf{f} * (\mathbf{x})$ that pictures an input \mathbf{x} to an output class \mathbf{y} , the MLP find the best approximation to that classifier by illustrating a mapping, $\mathbf{y} = \mathbf{f}(\mathbf{x}; \theta)$ and learning the best parameters θ for it. The MLP networks are possessed of many functions that are chained together.

IV. RESULT

Polarity and Product review Analyzing the review data to appreciates the sentiments of the students and what about the teachers. The present analysis is taken in Microsoft Excel 2010. Totally 121 students here gives there Product review about teaching of the faculty members, the dataset is collected from kaggel for the sentiment analysis. Excel is used to analyze the reviews and to know what types of reviews are mostly given by the students.

 Table 1: Sentiments Frequency

Sentiments	Frequency
Positive	9
Negative	13
Neutral	99
Total	121

The previous table shows the frequency range of positive, negative and neutral Product review and there are 121 Product review in pivot table. We can draw the bar chart from above. The reviews are classified as positive, negative and neutral and the analysis here shows the percentage of the sentiments.

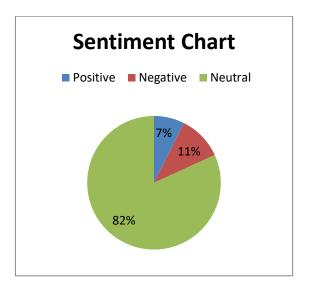


Figure 4: Sentimental Frequency Chart

Fig. 4 shows the bar chart which represents the sentiments according to their frequency so it easily tells that neutral reviews are more than positive and negative review. The chart shows the presentation in which neutral reviews are more than 99 whereas negative reviews are close to 13 related to positive review so that the teaching can be improved to get more positive Product review.

V. CONCLUSION

In present paper, we've reported the analysis of Product review data of amazon. we've finished the sentiment analysis by using excel as tool. The investigation here looked into sort of Product reviews and polarity of

teaching from these analysis we get to know about which Product review student shall give in extra number about teaching consistent with that we will make some advantage in teaching, or most Product review are positive then we will control teaching level as earlier but if more Product review are negative then corrective actions and decisions should be taken. The study represents common students look over towards teaching and it's supported each review.

We should get to work further and analyze the twitter data by using sentiment analysis methodology as popular opinion which is the best tool to understand the trends. These proposed work contain some graph analysis and frequency analyzing by doing further enhancement work we will define the trends summary level breakup like wise more operations on web based opinions which can wont to take corrective actions and decisions.

REFERENCE

- 1. AnshulMittal, ArpitGoel inStock prediction using twitter Sentiment analysis.
- 2. Brennan, J. & Williams, R. (2004) Collecting and Using Student Product review. A Guide to Good Practice (LTSN, York).
- 3. Dhanalakshmi V in Opinion mining from student Product review data using supervised learning algorithms.
- 4. Elaine Keane & Iain Mac Labhrainn, Obtaining Student Product review on Teaching & Course Quality, CELT, April 2005.
- 5. GokarnIlaNitin ,Asst.Prof.GottipatiSwapna , Prof.VenkyShankararaman in Analyzing Educational notes on Sentiments and Topics: A Text Analytics Approach.
- 6. GokarnIlaNitin ,Asst.Prof.GottipatiSwapna , Prof.VenkyShankararaman in Analyzing Educational opinions for Topics and Sentiments: A Text Analytics Approach.
- 7. HarshaliP.Patil, Mohammad Atiquein Sentiment analysis for Social media.
- 8. Tan Li Im, PhangWai San, Chin Kim in greatness in Semantic Agents Universities Malaysia in Rule-based Sentiment Analysis for Financial News
- 9. Mark McGuire, Constance Kampf Aarhus University in proving Social Media Sentiment Analysis to Understand Audiences: A New Skill for Technical Communicators.
- 10. M.S.Neethu,R.Rajasree in Sentiment analysis in twitter using machine learning techniques.