ISSN: 1475-7192

A Digital Partograph Model As Learning Media For The Normal Childbirth Care

Kiki Amelia, Mardianan Ahmad, Syafruddin Sarif, Sabrina Dwi Prihartini, Andi Nilawati Usman

Abstract---This research is aimed to design the digital partograph application as learning media for the normal childbirth care and to know the level of model suitableness of the digital partograph as learning media for the normal childbirth care. The type of this research is Reseach and Development (R&D) method. This method needs several procedures started from need analysis, model design, model development, formative assessment, and the final product. The subject of this research is the midwifery students in second level of STIKES Nani Hasanuddin Makassar. The technique for collecting data is conducted by questionnaire. The data analysis applies a quantitative data analysis. The result shows that the digital partograph model as learning media for the normal childbirth care assessed by the material expert gets the average score about 3.8 (very good), assessment of media expert about 3.4 (good), and the assessment of students gets the average score about 4.3 (very good). Thus, it can be assumed that the digital partograph model as learning media for the normal childbirth care is suitable to be used to learning media.

Keywords--- learning media, digital partograph, childbirth

I. INTRODUCTION

Based on the Indonesian midwife competency declared by Health Minister on number 369/MENKES/SK/2007, it shows that one of basic skill for a midwife related to fourth competency which describes that one of basic skill for a midwife is observing the progress of the childbirth by using partograph. The partograph is one of supporting tools which used to observe the childbirth progress in first period, then it will help the early childbirth process in detecting its obstacle so the delay in the clinical decision making or referral for mother and baby can be avoided (Hasibuan, 2016).

Kiki Amelia, Midwifery Study Program, Graduate School, Hasanuddin University, Indonesia Mardianan Ahmad, Midwifery Study Program, Graduate School, Hasanuddin University, Indonesia Syafruddin Sarif, Midwifery Study Program, Graduate School, Hasanuddin University, Indonesia Sabrina Dwi Prihartini, Diploma III Program, FIK Pesantren Tinggi Darul Ulum University, Jombang, Indonesia Andi Nilawati Usman, Midwifery Study Program, Graduate School, Hasanuddin University, Indonesia International Journal of Psychosocial Rehabilitation, Vol. 24, Issue 04, 2020

ISSN: 1475-7192

The qualified midwife is started from the good educational process, the midwife candidate / student does not

only get the education in class in form of lecture, seminar, and discussion, but it is also a clinical learning process

which conducted in laboratory and the practical area. The teaching learning process is an act which conducted to

apply the curriculum of an educational institution in order to reach the educational goal that has been appointed

(Pusdiknakes Kemenkes RI, 2011).

The midwife care competency for childbirth that should be acquired by a midwife is the skill in doing or

documenting the partograph. Partograph is a supporting tool which functioned to monitor the progress of childbirth

in first period and information to clinical decision. Partograph as documentation is standard of the midwife care

especially for childbirth case. Its competency needs trainings to increase the documentation skill by partograph

which has been started since studied the lecturing subject of midwife care on the childbirth (Depkes, 2008).

In addition, partograph is a graphic note about the progress of childbirth to monitor the condition of mother and

her fetus which used to detection if there is a problem of childbirth process so it can be abnormal and needs other

help action to fix its process. In line, partograph also offers an accurate system to monitor the mother and fetus

condition during the childbirth process by time to time (Lindsay Elizabeth, Christina maly 2018)(Hopkins et al.

2017)(Wahyuni, Nuryuniarti, and Nurmahmudah 2019). Learning media is tools that used to make the easier

understanding of students in accepting learning material. Both of innovation and creation can adorn a learning media

which will increase the attractiveness on it (Sunny, wan anita 2016, Angesti 2016)(Cooper 2009)

Thus, learning media is a supporting tool in teaching learning process which functioned as the mediator among

the learning subject and object that will exposure the both of meaning and message on a learning. By the existence

of learning media, it is expected to make the teaching learning process running well, so the goal of its process can be

reached. The learning media is also considered as the facility that purposed to increase the teaching learning process

because it does not only show the writing or pictures, but it is also the voice which can clarify the material that will

be taught. There are many forms of learning media, the teacher or instructor should be smart in media selection, so it

can be used correctly and suitablely to early goal. By providing of learning media, it expects that learning goal can

be transferred maximally, the teacher does not get the difficulties in giving learning material, and students can

accept the learning material in highly understanding (Cecep Kustandi and Bambang Sutjipto, 2013, Irma gustiawati

2017)(Donkin, Askew, and Stevenson 2019)

II. RESEARCH METHOD

The type of this research is Research and Development (R &D) which considered as a research method to

product certain product and to test the effectiveness of those method. In educational field, Research and

Development (R&D) is used to develop or to validate the products applied in education and learning. The test

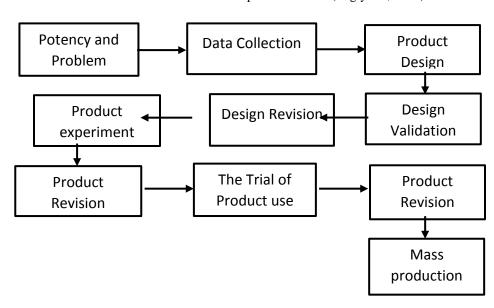
procedure in this research is through validation tests by media expert, material expert, and students (Nana Syaodih

Sukmadinata, 2006, Sugiyono 2012).

DOI: 10.37200/IJPR/V24I4/PR201657

Received: 22 Jan 2020 | Revised: 24 Feb 2020 | Accepted: 28 Feb 2020

5625



Picture Procedure of the Development Reseach (Sugiyono, 2012)

This research is conducted in the Stikes Nani Jasanuddin Makassar and the subject is all of Diploma III midwifery students about 50 persons who studying in second level at third semester.

III. DATA ANALYSIS

This research applies the descriptive data analysis as suitable with the conducted development procedure. The instrument point answer is classified into five choices which each indicator is scored with scale 1-5 such as 5 (very good), 4 (good), 3 (enough), 2 (less) and 1 (very less). Then, the average score is calculated by using the formula as following:

$$X = \frac{\sum x}{N}$$

Description:

 $\sum x$

X : Average score

N : the amount of assessor

: the each total score

Table 1. The criterion of media suitableness

Formula	Average score	Classification
$X > \bar{X}_i + 1.8 \times sb_i$	>4,2	Very good
$\bar{X} + 0.6 \times sb_i < X \leq X_i + 1.8 \times sb_i$	>3,4 - 4,2	Good
$\bar{X} - 0.6 \times sb_i < X \le X_i + 0.6 \times sb_i$	>2,6-3,4	Enough
$\bar{X}_i - 1.6 \times sb_i < X \le X_i - 0.6 \times sb_i$	>1,8 – 2,6	Less
$X \leq \bar{X}_i - 1.8 \times sb_i$	≤ 1,8	Very less

ISSN: 1475-7192

Then, the average score can be converted to qualitative score by the assessment criterion as following: (Eko Putro Widoyoko ,2009).

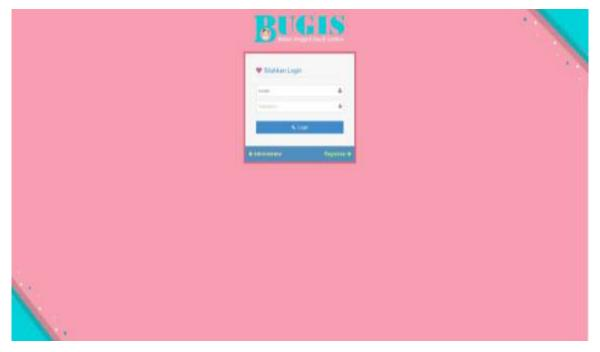
In this research, the score of product suitableness is decided on minimum score "3.4" categorized into "good", so the result is good from assessment of media expert, material expert, and students, if it has been obtained the final result with minimum score, so the product is fit to be used.

IV. RESULT

The data from the result of questionnaire filling that given to an media expert, a material expert, and the second level midwifery students as the subject of this research to assess the appropriateness of interactive learning media that being developed are used as the research instrument. From the result of the product appropriateness test, it can be assumed that the result of material expert assessment shows the average score 3.8 (very good), while the media expert assessment shows the average score 3.4 (good), and the students assessment shows the average score 4.3 (very good). Based on the last description, it can be decided that the score of the product appropriateness in minimum score 3.4 is classified into "good" category.

V. DISCUSSION

The digital partograph as a developed learning media is a learning media based on web which contains the introduction material of normal childbirth, case study, and the partograph filling skill. This media is made for assisting and increasing the learning spirit for the midwifery students especially in partograph filling skill. The feature of this partograph digital media application is called by BUGIS (*Bidan Unggul Gesit Santun*) as following:

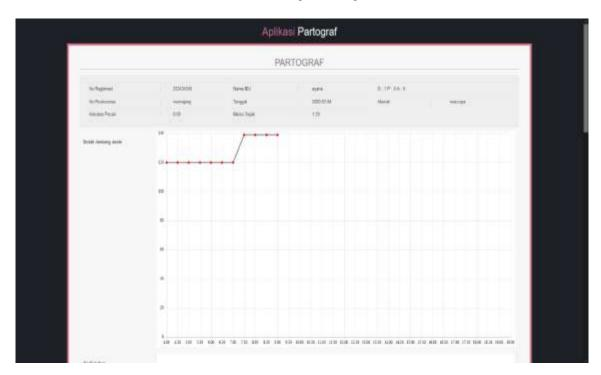


Picture 1. Login Menu



Picture 2. Aplication Fiture

Picture 3. Digital Partograf



International Journal of Psychosocial Rehabilitation, Vol. 24, Issue 04, 2020

ISSN: 1475-7192

Learning media is positioned as the important learning component. The use of it in learning process is

one of efforts purposed to create more meaningful and qualified learning. Besides, the use of media in

learning process has the aim which its process can be carried out appropriately and efficiently so the

educational quality is able to be increased (Chaudhuri n.d.2016)(Ren et al. 2015).

The result of the research conducted by Erfan Priyambodo & Antiniwiyarsi (2012) shows that the

learning using interactive media based on web can increase the learning motivation for the students is about

3,5%.

This research is in line with the research by Liza Yuliana Sari & Diana Susanti. Viewed from overall

aspects, it can be assumed that learning media in form of interactive learning media gets the score 79.16%

that categorized into effective. It means that the interactive media oriented to constructivism can make the

effective learning activities.

VI. CONCLUSION AND RECOMMENDATION

Based on the result of this research, it can be assumed that the suitableness of the digital partograph as

learning media assessed by the material expert gets the average score about 3.8 (very good), assessment of media

expert about 3.4 (good), and the assessment of students gets the average score about 4.3 (very good). Based on the

average score that obtained by the media expert, the material expert and the second level of midwifery students, it

can be concluded that the product of the digital partograph application as learning media for the normal childbirth

care is recommended to be used as one of the interactive learning media.

For the recommendation of this research, the implementation should not do for only one educational

institution, so its benefit can be felt by others. Then, the development of learning media does not only evaluate until

the suitableness, but it also should take on learning media assessment until its effectiveness on learning process later.

Moreover, this development program is expected to be a recommendation program in all educational institution so it

ensures the students to improve their competency in learning every time and everywhere. Next, this learning media

application is expected to be developed on the both of feature and learning scope which contained on it and updated

based on its development and curriculum change.

REFERENCES

[1] Al., Okokon et. 2014. "An evaluation of the knowledge and utilization of the partograph in primary,

secondary, and tertiary care settings in calabar, South-South Nigeria". Int J Family Med.

[2] Chaudhuri, Joydeep Dutta. "Stimulating Intrinsic Motivation in Millennial Students: A New Generation, a

New Approach." (Im): 0-2.

[3] Cooper, Elizabeth M. 2009. "Innovative Midwifery Teaching for Medical Students and Residents."

[4] Darmiany. 2010. "Penerapan Pembelajaran Eksperimen dalam Mengembangkan Self Regulated Learning.

Jurnal Ilmu Pendidikan.": 7–33.

[5] Donkin, Rebecca, Elizabeth Askew, and Hollie Stevenson. 2019. "Video Feedback and E-Learning

Enhances Laboratory Skills and Engagement in Medical Laboratory Science Students.": 1–12.

DOI: 10.37200/IJPR/V24I4/PR201657

Received: 22 Jan 2020 | Revised: 24 Feb 2020 | Accepted: 28 Feb 2020

5629

- [6] Fullerton, Judith T, and Henry T Ingle. 20013. "Evaluation Strategies for Midwifery Education Linked to Digital Media and Distance Delivery Technology." 48(6).
- [7] Hammoud, Maya et al. 2006. "To the Point: Reviews in Medical Education Online Computer Assisted Instruction Materials.": 1064–69.
- [8] Kodiyah, Nurul et al. 2015. "Pengembangan Media Pembelajaran Praktikum Untuk Meningkatkan Keterampilan Asuhan Persalinan." 2(3): 59–67.
- [9] Lavender, Dame Tina et al. 2013. "Kebidanan Sebuah Studi Kuasi-Eksperimental Percontohan Untuk Menentukan Kelayakan Penerapan Alat Partograf e-Learning Untuk Pelatihan Siswa Bidan Di Nairobi." 29: 876–84.
- [10] Muthoosamy, K., Lee, G.P.T. & Chiang, C.L. 2012. "No Title." Enhancing Chemistry Learning with Moodle Aplication among Foundation Engineering Students A Survey on Students' Perception. The Asian Conference on Education 2013 Official Conference Proceedings, Osaka, Japan. Own, Z. 2010. The Application of an Adaptiv: 8–10.
- [11] Muyaroah, Siti, and Mega Fajartia. 2017. "Pengembangan Media Pembelajaran Berbasis Android Dengan Menggunakan Aplikasi Adobe Flash CS 6 Pada Mata Pelajaran Biologi Abstrak." 6(2301): 79–83.
- [12] Nugraheni, Gesti. 2012. "PENGARUH PENGGUNAAN MEDIA PEMBELAJARAN DAN.": 0–71.
- [13] PMK. 2017. "No Title." PERATURAN MENTERI KESEHATAN REPUBLIK INDONESIA NOMOR 28 TAHUN 2017.
- [14] Ren, Q et al. 2015. "Survey of Student Attitudes towards Digital Simulation Technologies at a Dental School in China." (2).
- [15] Shah, I M, M R Walters, and J H Mckillop. 2008. "Acute Medicine Teaching in an Undergraduate Medical Curriculum: A Blended Learning Approach.": 354–57.
- [16] Singh, Anudeep, Aung Ko, and Ko Min. 2017. "Digital Lectures for Learning Gross Anatomy: A Study of Their Efficacy.": 27–32.
- [17] Wahyuni, Sri, Rissa Nuryuniarti, and Endah Nurmahmudah. 2019. "A Design of Partograph Mobile with Android Based to Monitoring Childbirth Process."
- [18] Yisma Engida, Astatkie Ayalew and Fesseha Nebreed. 2016. "Yadav P. et Al." CComparison of spontaneous labour with induced labour in nulliparous women using modified WHO partograph. International Journal of Reproduction, Contraception, Obstetrics and Gynecology, 5: 37–47.
- [19] Alreja, G., Inayatullah, S., Goel, S., Braden, G.Rhabdomyolysis caused by an unusual interaction between azithromycin and simvastatin(2012) Journal of Cardiovascular Disease Research, 3 (4), pp. 319-322.
- [20] DOI: 10.4103/0975-3583.102720
- [21] Enit Beena Devanesan, Arumugam Vijaya Anand, Palanisamy Sampath Kumar, Puthamohan Vinayagamoorthy, Preethi Basavaraju. "Phytochemistry and Pharmacology of Ficus religiosa." Systematic Reviews in Pharmacy 9.1 (2018), 45-48. Print. doi:10.5530/srp.2018.1.9
- [22] Kuthsiyat Jahan, S., Chandru, K., Dhanapriyan, B., Kishore Kumar, R., Vinothraj, G.SEPIC Converter based Water Driven Pumping System by Using BLDC Motor(2017) Bonfring International Journal of

- Power Systems and Integrated Circuits, 7 (1), pp. 7-12.
- [23] Glicksohn, J., Ohana, A.B., Dotan, T.B., Goldstein, A., Donchin, O. Time production and EEG alpha revisited (2009) NeuroQuantology, 7 (1), pp. 138-151.
- [24] K.Kavitha, G.Suseendran, "Priority Based Adaptive Scheduling Algorithm for IOT Sensor Systems", IEEE Xplore, July 2019, pp.361-366
- [25] Z. A. Almusaylim, N. Zaman and L. T. Jung, "Proposing A Data Privacy Aware Protocol for Roadside Accident Video Reporting Service Using 5G In Vehicular Cloud Networks Environment," 2018 4th International Conference on Computer and Information Sciences (ICCOINS), Kuala Lumpur, 2018, pp. 1-5. doi: 10.1109/ICCOINS.2018.8510588